ECONOMIC AND JOB FORECASTS FOR THE SUSTAINABLE ENERGY INDUSTRIES IN THE USA

Dr. Roger H. Bezdek, President Management Information Services, Inc. Washington, D.C. rbezdek@misi-net.com

(Revised version forthcoming in the International Journal of Engineering and Applied Sciences, 2016)

INTRODUCTION

There is widespread agreement in the U.S. that the sustainable energy industries -- renewable energy and energy efficiency (RE&EE) -- must play a significant role in the future energy mix. Nevertheless, despite this widespread and increasing interest, until recently a comprehensive study of these industries had never been conducted. Our study addresses this problem, and the major contributions of the research reported here include:

- Development of a rigorous definition of the sustainable energy industries
- Estimation of their current sizes and composition, including technology, sales, tax revenues generated, jobs, occupations, and skills
- Forecasting their growth to 2030 under three scenarios for the U.S. and Ohio

It is anticipated that these data will provide a foundation for subsequent analyses of the sustainable energy industries conducted by researchers.

Below we summarize the major findings of the research and indicate the implications for addressing pressing energy and environmental issues.

I. THE U.S. SUSTAINABLE ENERGY INDUSTRIES IN 2006

We found that, in 2006, the U.S sustainable energy industries generated \$970 billion in sales and created nearly 8.5 million jobs in the U.S. – including \$51 billion in sales and over 500,000 jobs in Ohio. These sales represent substantially more than the combined 2006 sales of the three largest U.S. corporations (Wal-Mart, ExxonMobil, and GM). These sustainable industries are growing faster than the U.S. average and contain some of the most rapidly growing industries in the world, such as wind, fuel cells, recycling, and biofuels. With appropriate federal and state government policies, these industries could by 2030 generate 40 million jobs per year in the U.S. – including nearly 2.3 million jobs in Ohio.

Tables 1 and 2 show the estimated 2006 sizes of the sustainable energy industries in the U.S. and in Ohio. In the U.S. for RE:

- Gross revenues totaled nearly \$40 billion and the number of jobs created by RE totaled 450,000
- Jobs created were disproportionately for scientific, technical, professional and skilled workers, and more than 90 percent of the jobs were in private industry

 Nearly 70 percent of the jobs were in the biomass sector – primarily ethanol and biomass power, and the second largest number of jobs was in the wind sector of the industry, followed by the hydroelectric and the geothermal sectors.

In the U.S. for EE:

- Gross revenues totaled \$933 billion and the total number of jobs created by EE exceeded 8 million.
- More than 90 percent of the jobs were in private industry and over 50 percent of the jobs were in the manufacturing sector.
- The second largest number of jobs was in recycling, followed by the construction industry.

Table 1
Summary of the U.S. Sustainable Energy Industries in 2006

| Industry | Revenues (billions) | Direct Jobs (thousands) | Total (direct plus indirect) Jobs Created (thousands) | |
|-------------------|------------------------|--------------------------------|---|--|
| Renewable Energy | \$39.2 | 196 | 452 | |
| Energy Efficiency | 932.6 | 3,498 | 8,046 | |
| | | | | |
| TOTAL | \$971.8 | 3,694 | 8,498 | |

Source: Management Information Services, Inc. and American Solar Energy Society.

Table 2
The Ohio Renewable Energy and Energy Efficiency Industries, 2006

| Industry | Revenues (millions) | Direct Jobs | Total (direct plus indirect) Jobs Created | |
|--------------------------|------------------------|-------------|---|--|
| | | | | |
| Renewable Energy | \$785 | 2,880 | 6,615 | |
| Energy Efficiency | 50,120 | 205,780 | 496,535 | |
| | | | | |
| TOTAL | \$50,905 | 208,660 | 503,150 | |

The Ohio Sustainable Energy Industries in 2006

In Ohio, for RE:

- Gross revenues totaled nearly \$800 million
- The number of jobs created totaled more than 6,600
- Jobs created were disproportionately for scientific, technical, professional and skilled workers, and more than 90 percent of the jobs were in private industry
- The largest number of jobs was in the wind sector, followed by the biomass and the geothermal sectors

In Ohio, for EE:

- Gross revenues totaled more than \$50 billion
- The number of jobs created totaled nearly 500,000
- More than 90 percent of the jobs were in private industry, and over
 50 percent of the jobs were in the manufacturing sector
- The second largest number of jobs was in recycling, followed by durable manufacturing and vehicle manufacturing

We conducted a survey of existing sustainable energy companies in Ohio, examining a functional, technological, and geographic mix of companies. As illustrated in Table 3, our research revealed a wide range of firms, and they:

- Are located throughout the state, in major urban centers, suburbs, small towns, and rural areas.
- Range in size from small firms of several employees to large firms employing hundreds
- Are engaged a wide variety of activities, including manufacturing, engineering, R&D, analysis, installation, maintenance, etc.
- Require a wide variety of occupations, skills, education, training, and experience
- Include some of the most sophisticated, innovative, high-tech firms in the state

Table 3 Sustainable Energy Firms in Ohio (Examples of Selected Firms)

| Company | Sector | Location Company | | Sector | Location |
|----------------------------|--------|-------------------------------|---------------------------------------|--------|------------------|
| Advanced Hydro Solutions | RE | Fairlawn | Fairlawn North Coast Wind & Power | | Port Clinton |
| American Ag Fuels | RE | Defiance Novar Controls Corp. | | EE | Cleveland |
| AMTEK Solid State Controls | EE | Columbus | O'Brock Windmill Distributors | RE | North Benton |
| CybetUtility | RE | Cleveland | Ohio Windmill Mfg. Co. | RE | Berlin Center |
| Dovetail Solar & Wind | RE | Glouster | Owens Corning | EE | Toledo |
| Energy Technologies, Inc. | EE | Mansfield | Renewable Lubricants, Inc. | RE | Hartville |
| EXTOL of Ohio | EE | Norwalk | Repower Solutions | EE | Cleveland |
| Eye Lighting International | EE | Mentor | Schward Electrical | RE | Dayton |
| Energy Technologies, Inc. | EE | Mansfield | SCI Engineered Materials | RE | Columbus |
| Essential Research, Inc. | EE&RE | Cleveland | Solar Creations | RE | Perrysville |
| First Solar | RE | Perrysburg | Perrysburg Special Materials Research | | Strongsville |
| Forry, Inc. | EE | Chagrin Falls | agrin Falls SSOE Systems, Inc. | | Toledo |
| Gardiner Trane | EE | Solon | Solon Staco Energy Products | | Dayton |
| James Leffel & Company | RE | Springfield | SunLight Energy Systems | | North Lawrence |
| Jatro Diesel | RE | Mason | Sunpower, Inc. | RE&EE | Athens |
| Joe Mescan Windmill | RE | Columbia Station | Technology Bus. Development | RE | North Ridgeville |
| Liquid Resources of Ohio | RE | Medina | Teron Lighting, Inc. | EE | Fairfield |
| M&B's Battery Company | RE&EE | Harrison | The Enterprise Corp. | EE | Twinsburg |
| Malcolm Pirnie | EE | Akron | Third Sun Solar & Wind Power | RE | Athens |
| Michael Byrne Mfg. Co. | EE | Mansfield | Universal Electric Power | RE | Akron |
| Mariner Energy Systems | EE | Brunswick | Vanner, Inc. | EE | Hilliard |
| Midwest Mechanical Power | RE&EE | Plain City | Venture Lighting | EE | Solon |
| National Electric Coil | EE | Columbus | | | |

Source: Management Information Services, Inc. and Green Energy Ohio, 2008.

II. SUSTAINABLE ENERGY INDUSTRY FORECASTS

Three scenarios to 2030 were forecast for the U.S. and Ohio: The Base Case, the Advanced Scenario, and the Moderate Scenario. The Base Case:

- Is essentially a "business as usual" scenario, assumes no change in policy, assumes no major sustainable energy initiatives over next 23 years, and assumes that the U.S. and Ohio RE&EE industries continue to develop according to the general trends and rates of growth experienced over past two decades
- Indicates that RE development is minimal, and was used as a comparison against the two alternative scenarios

The Moderate Scenario:

- Assumes that various moderate, incremental (above the base case)
 Federal and state sustainable energy initiatives are put in place over next two decades
- Is based on various "mid-range" estimates, incorporating modest initiatives

The Advanced Scenario:

- "Pushes the envelope" on the sustainable energy industries possible from current or impending technologies and includes what may realistically be feasible both economically and technologically in such a "crash" scenario Assumes the sustainable energy industries are available to take the U.S. in a new direction, but that appropriate, aggressive public policies at the Federal and state levels are required and must be sustained over next two decades
- Represents a dramatic indication of what would be possible under an aggressive sustainable energy scenario

III. THE U.S. SUSTAINABLE ENERGY INDUSTRIES IN 2030

The scenario forecast results for the U.S. are summarized in Table 4 and Figures 1 and 2, and indicate that:

Table 4
Summary Of The U.S. Sustainable Energy Industries in 2030

| | Revenues (Billions of 2006 Dollars) | | | Total Jobs Created (Direct Plus Indirect – Thousands) | | |
|-------|--|----------------------|------------------------|--|--------|--------|
| | Base Case | Moderate Scenario | Aggressive Scenario | Base Moderate Aggres Case Scenario Scena | | |
| RE | \$95 | \$227 | \$597 | 1,305 | 3,138 | 7,918 |
| EE | 1,818 | 2,152 | 3,933 | 14,953 | 17,825 | 32,185 |
| Total | \$1,913 | \$2,379 | \$4,530 | 16,258 | 20,963 | 40,103 |

- In the base case: RE revenues increase 145 percent, from \$39 billion to \$95 billion; EE revenues increase 95 percent, from \$933 billion to \$1,818 billion
- In the base case: Jobs created by RE increase 190 percent, from 446,000 to 1.3 million; jobs created by EE increase 85 percent, from 8 million to 15 million
- In the advanced scenario, RE revenues increase 1,400 percent, from \$39 billion to \$597 billion; EE revenues increase 320 percent, from \$933 billion to \$3,933 billion
- In the advanced scenario: Jobs created by RE increase 1,700 percent, from 446,000 to 7.9 million (4.6 percent of total U.S. jobs); jobs created by EE increase 300 percent, from 8 million to 32 million (18.6 percent of total U.S. jobs)
- Thus, under all scenarios RE growth is much larger than EE growth; nevertheless, the economic and job impact of EE remains orders of magnitude larger than that of RE

Figure 1
U.S. Jobs Created By Renewable Energy In 2030
(Total Jobs Created – Selected Technologies)

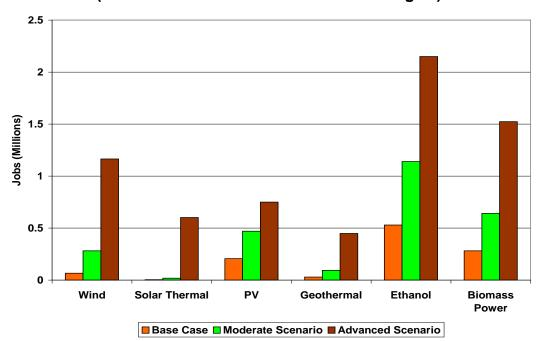
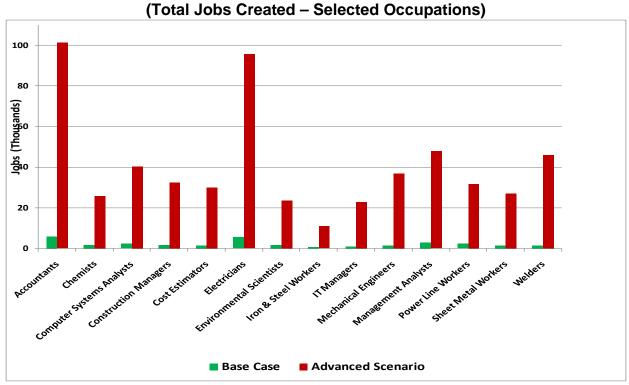


Figure 2
U.S. Jobs Created By Renewable Energy In 2030



Sustainable Energy Industries and Related Occupations

Occupational data demonstrate that the sustainable energy industries create a variety of high-paying jobs, many of which take advantage of manufacturing skills currently going unused as manufacturing continues to undergo restructuring in the U.S.. Regions with traditional manufacturing economies can recruit sustainable energy companies to take advantage of their highly skilled workforces, since, as illustrated in Table VIII-4, wind turbine manufacturing requires plant operators, machinists, mechanics, engineers, welders, etc.

As shown in Table XI-1, wages and salaries in many sectors of the RE&EE and related industries are higher than U.S. average wages. Although many high-tech industries almost exclusively require highly educated workers with masters or doctoral degrees, as noted, the sustainable energy industries require a wide variety of occupations. Nevertheless, many occupations in the sustainable energy industries include jobs which require associate's degrees, long-term on-the-job training, or trade certifications, including engineers, chemists, electrical grid repairers, power plant operators and power dispatchers, chemical technicians, mechanical engineering technicians, and sustainable energy technicians, all of which pay higher than U.S. average wages.

With a wide variety of the required skills as well as ongoing research into RE&EE technologies, communities throughout the U.S can choose to build clusters around different segments of the sustainable energy industries. However, all state must recognize that they are in fierce competition as communities around the U.S. compete for new emerging energy industries with traditional university-centered research areas, including Palo Alto (Stanford University), Ann Arbor (University of Michigan), Trenton (Princeton University), the Research Triangle in North Carolina, and other university-industry complexes. In addition, communities must compete for sustainable energy jobs with traditional high-tech metropolitan areas like San Jose, Boston, and Washington D.C., along with metropolitan areas traditionally associated with manufacturing, like Dothan, Alabama. The wide variety of entrance points to the RE&EE industries makes this market easier to penetrate if states can market their strengths in high-tech, research, education, and construction and operation.

Table 5 **Sustainable Energy Industries and Related Occupations:** Wages, Educational Requirements, and Growth Forecasts
(Selected Occupations)

| Occupation | 10 year % Growth Forecast | Median Salary | % With Bachelor's Degree | Education |
|----------------------------------|---------------------------------|------------------|--------------------------|------------|
| Materials Scientists | 8 | \$75,800 | 94 | Bachelor's |
| Physicists | 7 | 93,300 | 92 | Doctoral |
| Microbiologists | 17 | 64,600 | 96 | Doctoral |
| Biological Technicians | 17 | 37,200 | 60 | Associate |
| Conservation Scientists | 6 | 54,800 | 88 | Bachelor's |
| Chemists | 7 | 64,800 | 94 | Bachelor's |
| Chemical Technicians | 4 | 40,900 | 27 | Associate |
| Geoscientists | 6 | 74,700 | 94 | Doctoral |
| Natural Science Managers | 14 | 101,000 | 90 | Bachelor's |
| Environmental Eng. Technicians | 24 | 42,800 | 18 | Associate |
| Soil and Plant Scientists | 20 | 59,100 | 64 | Bachelor's |
| Mechanical Eng. Technicians | 12 | 47,400 | 18 | Associate |
| Environmental Sci. Technicians | 16 | 39,100 | 47 | Associate |
| Biomedical Engineers | 31 | 76,900 | 60 | Bachelor's |
| Chemical Engineers | 11 | 80,800 | 92 | Bachelor's |
| Mechanical Engineers | 10 | 78,600 | 88 | Bachelor's |
| Electrical Engineers | 12 | 77,700 | 83 | Bachelor's |
| Environmental Engineers | 14 | 76,000 | 82 | Bachelor's |
| Computer Scientists | 26 | 95,900 | 67 | Doctoral |
| Life & Physical Sci. Technicians | 20 | 46,100 | 50 | Associate |
| Utility Plant Operatives | 4 | 54,100 | 10 | OJT |
| HVAC Technicians | 12 | 38,300 | 14 | OJT |
| Energy Audit Specialists | 18 | 40,300 | 18 | OJT |
| Forest & Conservation Workers | 6 | 27,500 | 8 | OJT |
| Refuse & Recycling Workers | 5 | 26,400 | 2 | OJT |
| Insulation Workers | 6 | \$30,800 | 2 | OJT |

Source: Management Information Services, Inc. and U.S. Bureau of Labor Statistics.

IV. THE OHIO SUSTAINABLE ENERGY INDUSTRIES IN 2030

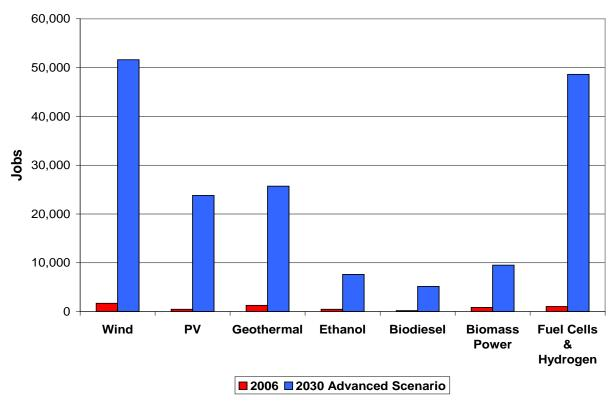
Analogous results for Ohio are summarized in Table 6 and Figures 3 and 4. This table and the figures illustrate that the Sustainable Energy industries offer significant development opportunities for Ohio:

Table 6
Summary of the Ohio Sustainable Energy Industries in 2030

| | Revenues (Billions of 2006 Dollars) | | | Total Jobs Created (Direct Plus Indirect – Thousands) | | |
|-------|--|----------------------|---------------------|--|-------|-------|
| | Base Case | Moderate Scenario | Aggressive Scenario | Base Moderate Aggress Case Scenario Scenar | | |
| RE | \$2.0 | \$5.7 | \$17.7 | 21 | 56 | 174 |
| EE | 96.7 | 114.7 | 202.6 | 964 | 1,150 | 2,096 |
| Total | \$98.7 | \$120.4 | \$220.3 | 985 | 1,206 | 2,270 |

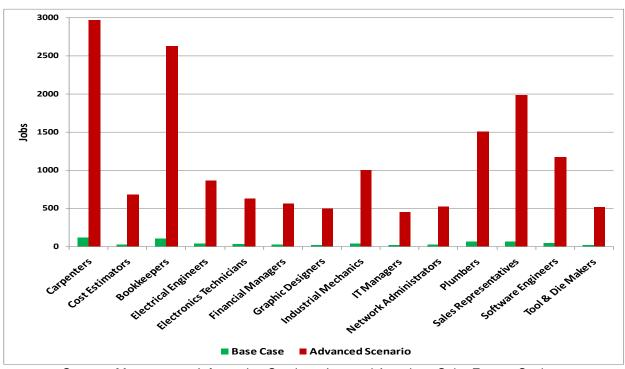
- Under the advanced scenario, in 2030: RE could generate annually nearly \$18 billion in revenues and 175,000 jobs, and EE could generate annually over \$200 billion in revenues and over 2 million jobs
- Employment growth in RE&EE varies among sectors: Growing sectors include architecture and engineering, R&D, energy service companies (ESCO), environmental technologies, bio-fuels, power technologies, industrial processes, distributed generation, computer controls and systems, HVAC systems, and others
- RE&EE creates a variety of high-paying jobs, many of which take advantage of Ohio manufacturing skills
- Ohio, with its traditional manufacturing economy, can recruit RE&EE companies to take advantage of its skilled workforces for wind turbine manufacturing, biofuels production, etc.
- Wages in many RE&EE sectors are higher than the U.S. average, and RE&EE requires a wide mix of occupations
- RE&EE occupations include many jobs that require associate's degrees, on-the-job training, or trade certifications and which pay high wages

Figure 3
Ohio Job Growth 2006-2030 in Selected Renewable Energy Technologies



- Unlike some industries, sustainable energy industries offer a realistic target for job creation in Ohio, and state and local communities can build clusters around industry sectors
- Numerous entrance points make sustainable energy markets easier to penetrate if Ohio can utilize its strengths in workforce, technology, manufacturing, R&D, education, etc.

Figure 4
Ohio Jobs Created By RE In 2030
(Total Jobs Created -- Selected Occupations)



V. OPPORTUNITIES AND CHALLENGES FOR OHIO - AND OTHER STATES

The economic and job development opportunities are important because Ohio needs a new source of jobs. For example:

- Over the past decade, Ohio total employment increased 2.7 percent.
- However, total U.S. employment increased 14 percent over same period – more than five times as fast
- Ohio's share of total U.S. jobs decreased from 4.4 percent to 4.0 percent
- Over this period, Ohio manufacturing jobs decreased 23 percent.
- Ohio's share of U.S. manufacturing jobs decreased from 6.0 percent to 5.6 percent
- In 1996, manufacturing jobs accounted for 19.4 percent of total Ohio jobs; currently they account for less than 14 percent

Sustainable energy industries can create new jobs in Ohio, and these industries generate skilled, well-paying jobs, many of which are not subject to foreign outsourcing. Sustainable energy industries can create jobs in two categories that Ohio is eager to attract and retain:

- College-educated professional workers, many with advanced degrees
- Highly skilled, technical workers, with advanced training and technical expertise, many of them in the manufacturing sector

Sustainable energy industries thus generate jobs that are disproportionately for highly skilled, well-paid, technical and professional workers, who provide the foundation for entrepreneurship and economic growth. These are the high-skilled, high-wage, technical and professional jobs that all states and regions seek to attract. However, it is important to note that Ohio is in competition with other states for these new energy economy jobs

Further, Ohio is not in forefront of some RE industries; for example:

- There are 31 photovoltaic manufacturing firms in the U.S., but only one in Ohio
- There are 25 solar thermal collector manufacturing firms in U.S., but none in Ohio
- Ohio has no major solar thermal manufacturing facility
- Ohio accounts for less than one percent of solar thermal collectors installed in U.S.
- It ranks only 22nd among states in terms of collectors installed
- It trailed far behind neighboring states; for example Michigan, Pennsylvania, and Illinois
- With no solar thermal manufacturing and few installations, Ohio has effectively ceded leadership in this segment of the sustainable energy industry

VI. IMPLICATIONS

The research reported here is path-breaking in several respects:

- This is the first time that the sustainable energy industries have been rigorously specified and actual sales and employment numbers derived for a given year.
- Second, the industries have been disaggregated in detail by technology, sector, sub-industry, and jobs – total jobs and jobs by occupation and skill.
- Finally, these data have been forecast to 2030 on the basis of different scenarios relating to alternative government policies and

incentives, including policies designed to address the climate challenge.

This work represents a major contribution in demonstrating how important sustainable energy industries are to the U.S. economy and labor market and provides the industry specifications and benchmarks which can be used in all related studies conducted subsequently. The research disaggregates the sustainable energy industries into their main components, such as wind, photovoltaics, biofuels, fuel cells, recycling, construction, electronics, vehicles, etc. Revenues, jobs, and occupational and skill requirements are estimated for each component and forecast to 2030. These forecasts can be related to different policies and strategies for addressing global warming and related energy and environmental priorities.

For Ohio, which has lost more than 230,000 manufacturing jobs over the past decade, the results are especially significant. Sustainable energy industries are already creating nearly twice as many jobs -500,000 - as were lost in the manufacturing sector. More important, by 2030, if the state implements appropriate policies and incentives, these industries could create nearly ten times as many jobs in Ohio -2.3 million - as were lost in manufacturing over the past decade. The potential implications for other states are obvious.

However, the research also contains a cautionary note for Ohio – and for other states. Ohio is not in the forefront of sustainable energy technology or development and is far behind other states. As noted, Ohio has only one photovoltaic manufacturing firm and no solar thermal collector manufacturing firm. Absent changes in state government policies, Ohio will cede leadership in rapidly growing sustainable energy industries to other states – who are aggressively pursuing them.

An important implication of this study is that, while energy and the environment present many challenges, addressing these challenges also represents a potential opportunity. Existing sustainable energy industries will have to greatly expand, new RE&EE industries will have to be developed, and rapidly growing sustainable energy industries can be a major part of a new American industrial revolution engendered by the need to address climate issues and related energy and environmental challenges.