Economic and Job Impacts of Increased Efficiency in Existing Coal-Fired Power Plants

Roger H. Bezdek^{*} and Robert M. Wendling*

^{*}Management Information Services, Inc.

2716 Colt Run Road, Oakton, VA 22124, USA, rbezdek@misi-net.com, bwendling@misi-net.com

ABSTRACT

This study: 1) Discusses the factors affecting the operating efficiency of coal plants; 2) Identifies feasible efficiency improvements; 3) Estimates the costs of these improvements; 4) Estimates the costs of a widespread coal power plant efficiency improvement (CPPEI) program; 5) Assesses the impacts of the CPPEI program, including jobs; and 6) Discusses broader economic and employment implications.¹ Significant CO₂ emissions (250 MMmt annually) could be avoided if the efficiency of existing coal-fired plants is improved, the efficiency improvements are cost effective, and the economic and job impacts of such an efficiency improvement program are strongly positive. Most analyses of the economic and job impacts of energy programs focus on the effects of program expenditures. However, our findings indicate that these are overwhelmed by the impact on energy prices.

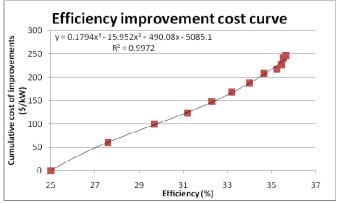
Keywords: power plant design, coal plant efficiency, CO₂ reduction, jobs, New Source Review

1 Feasible Efficiency Improvements In Coal-Fired Power Plants Paper Layout

Studies have found that significant efficiency improvements in existing coal-fired power plants are possible from a variety of retrofit measures and, while a wide range of power plant retrofits, upgrades, and refurbishings are feasible, the efficiency impacts and costs of individual improvements vary widely -- Table 1. However, it is unlikely that all of the possible efficiency improvements could be implemented at every plant, efficiency improvements are not necessarily additive, and the cost effectiveness of any specific improvement will depend on a variety of factors.

There are numerous studies discussing the efficiency improvements possible in coal-fired power plants, and many studies conclude that energy efficiency improvements are usually more cost-effective and less expensive than building new plants. MISI and NETL estimate that power plant efficiency improvements can be implemented at a cost of between about \$25/kW and \$250/kW – Table 1 and Figure 1. We found that energy efficiency retrofit improvements to the existing fleet are much more cost effective than building new coal plants, since EIA estimates that the cost of building new coal plants can range from about \$1,800/kW to nearly \$2,800/kW for IGCC with CCS.

Figure 1: Power Plant Efficiency Improvement Cost Curve



Source: National Energy Technology Laboratory.

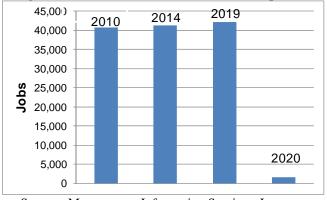
Once a plant has improved its efficiency, there are two main options that operators could pursue; they may choose to 1) Generate more electricity at the same CO₂ emissions level; 2) Generate the same amount of electricity and produce less CO₂. The actual outcome will likely be a combination of the two options and will be a plant-specific decision based on various considerations, and one of the most important factors influencing a plant's decision is EPA's New Source Review (NSR) program. The electric power industry contends that the NSR process is an impediment to power plant efficiency improvement projects, and EPA has also found that NSR may inhibit power plant efficiency programs.

2 Potential Impacts of an Efficiency Improvement Program

We assumed that the CPPEI program is implemented over a ten year period, 2010 - 2019, at a cost of about \$2.8 billion per year. A 15 percent increase in the efficiency of the U.S. coal plant fleet is equivalent to increasing its

¹The research summarized here was supported by the U.S. Department of Energy, National Energy Technology Laboratory.

generating capacity by about 15 percent. Under option 1, the total number of jobs created annually by the CPPEI program would be the sum of the (temporary) retrofit construction jobs and the permanent O&M jobs (Figure 2): In 2010, about 40,750 jobs would be created; in 2014, about 41,350 jobs would be created; in 2019, about 42,100 jobs would be created; in 2020, and thereafter, about 1,500 permanent O&M jobs would be maintained.





Source: Management Information Services, Inc.

We estimated that the major job impacts of the CPPEI program would be on occupations such as construction supervisors and managers, electricians, electrical engineers, technical helpers and assistants, construction equipment operators, maintenance and repair workers, health and safety engineers and specialists, business operations specialists, welders.

We found that option 1 offers considerable advantages: 1) U.S coal-fired electricity generating capacity could be increased significantly with no increase in coal consumption or CO_2 emissions; 2) these efficiency improvements would be the equivalent of building 88 new 500 MW coal-fired plants, and would not encounter the problems that siting and building new coal plants currently confront; 3) the efficiency retrofits would be much more cost effective than new plant construction; 4) this program would create between about 42,000 jobs over a ten year period and about 1,500 jobs on a permanent basis; and 5) many of these jobs would be engineering and technical jobs paying above average salaries.

However, this option also has potential disadvantages: 1) the plant retrofits may trigger NSR issues, and this makes them less attractive to utilities; 2) this option could be used to force utilities to make investments they may not be eager to make for a variety of reasons; and 3) a PUC could force a utility to make a level of investment that could trigger an NSR review.

Option 2 generates the same amount of electricity, but consumes less coal and produces less CO₂. -- 250 MMmt per year less. Since the efficiency improvement program is

the same as under option 1, the retrofit construction and O&M jobs impact would be similar; however, there would be job losses in the coal mining industry. Thus, in terms of net job creation, under option 2 (Figure 3): in 2010, about 39,550 net jobs would be created; in 2014, about 35,350 net jobs would be created; in 2019, about 30,100 net jobs would be created; and in 2020, and thereafter, about 10,500 net jobs would be permanently lost.

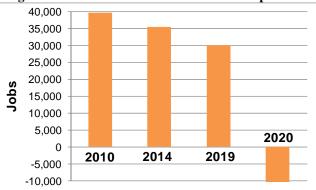


Figure 3: Net Job Creation Under CPPEI Option 2

Source: Management Information Services, Inc.

This option has two advantages: 1) Since electricity generation is not increasing, it may raise fewer issues with respect to NSR; 2) it results in significant CO_2 reductions. However, option 2 at least two major disadvantages: 1) since it results in no new electricity production, it does nothing to address future U.S. electricity requirements and impending capacity shortages; 2) it may eventually result in net coal mining job losses.

We found that the benefits of the CPPEI program would include those associated with marginal coal plant operation cost declines which would lead to lower end-user electricity prices. These could, in turn, lead to increased disposable income, increased economic activity, and increased business profits, and the impacts would be significant and widespread throughout the economy.

We reviewed independent studies that estimated the economic and employment benefits in the U.S. generated by coal as a low-cost energy provider and determined that the major benefit to the U.S. economy from the CPPEI program would be the provision a large increment of new, low-cost, coal-based electricity generation. We found that the CPPEI program would increase total U.S. coal electricity generation by about 11 percent. Using the mean estimate of the studies reviewed indicated that the CPPEI program would result in annual net job creation of about 250,000, but even using a smaller estimate indicates net annual job creation of about 120,000. This is net job creation resulting from the electricity price impacts and would be in addition to the jobs created by the CPPEI construction and O&M programs.

3 Implications

The electricity price-induced jobs created by the CPPEI program are orders of magnitude greater than the jobs impacts of the construction, O&M, and mining activities. Under option 1, the more electricity generation option, in the year of maximum impact (2019) a total of about 42,100 construction and O&M jobs would be created, and in 2020, and thereafter, about 1,500 permanent O&M jobs would be maintained. Under option 2, the equal amount of electricity generation option, in the year of maximum impact (2019) a total of about 30,100 construction and O&M jobs would be created, and in 2020, and thereafter, about 10,500 jobs would be permanently lost. Clearly, the job impacts of the CPPEI program resulting from lower electricity costs would overwhelm by orders of magnitude the impacts resulting from construction, O&M, and coal mining.

This finding and the estimates provided here of the likely magnitude of the impacts are significant and have potentially far-reaching implications. First, the major economic and job impacts of the CPPEI program would result not from the retrofit construction and O&M activities. Rather, while these would be important – especially at the local and regional level where the retrofitted plants are located, they would be literally swamped by the effects on the economy that CPPEI would have in increasing the availability of low-cost electricity.

Second, and at least as important, these findings may indicate a need to rethink current estimates of the impact of energy costs on the economy and of the likely effects of environmental policies that would greatly increase these costs and reduce coal utilization.

Nevertheless, even on the basis of the preliminary results developed here, some things are clear. Most of the focus on the economic and job impacts of different types of energy programs and initiatives is often on the effects of program expenditures. While these can be large, especially for multi-billion dollar programs, our findings indicate that these effects may likely be overwhelmed by orders of magnitude by the impact of these programs on energy and electricity prices. This issue is too little explored and poorly understood. Further, even when these effects are recognized, the remedies proposed often miss the mark.

For example, in the current debate over GHG control legislation it is generally recognized that a cap-and-trade program would increase electricity prices. Although estimates of the magnitude vary, in some states for some utility customers electricity prices could double. The remedies for this are often advanced as means to reimburse electricity consumers for part of the cost increase and to protect low-income consumers who may be especially hard hit by the electricity price increases. While these are important concerns and the feasibility and efficacy of such

policies need to be debated, the whole discussion misses the main point. As shown here, the major negative impact we should be worried about is the impact on industry, business, commerce, and the economy of these anticipated energy cost increases.

Policies that forcibly and significantly reduce coal-fired electricity production may have serious negative consequences for the U.S. economy and for jobs. The studies reviewed here indicate that for every one percent reduction in coal-generated electricity, somewhere between about 24,000 and 36,000 jobs may be at risk. One does not have to accept these estimates at face value to be concerned. For example, even if we use the mean estimate, a 20 percent reduction in coal generation could cause an annual, permanent net job loss of nearly 500,000. And some GHG control proposals could cause coal generation to decrease by much more than 20 percent.

Finally, one thing that many analysts agree on is that, to solve its current economic and financial problems, the U.S. will have to start producing more and exporting more and will have to reverse the decades-long atrophy of its manufacturing sector. The U.S. will no longer be able to shift its energy-intensive production activities abroad and will thus require significantly more reliable, reasonably priced electricity in the coming years. Absent this, the U.S. manufacturing jobs will continue to decline, well-paying manufacturing jobs will continue to disappear and to be offshored, and U.S. living standards will erode. Much of this low cost electricity will have to be provided by coal, and this is not well understood.

REFERENCES

Management Information Services, Inc., *Economic and Employment Impacts of Increased Efficiency in Existing Coal-Fired Power Plants*, report prepared for the U.S. Department of Energy, National Energy Technology Laboratory, DOE/NETL-41817M4462, June 2009.

Project	Source	Facility	imated Costs of (Retrofit Application	Overall	Cost	Cost/%	Cost/	Cost/kW efficiency gained
				Efficiency Improvement	(U.S. dollars)	efficiency improvement	kW	
Creek	Sheet, 9/2008	coal						
Station		plant						
Big	NETL Fact	445-MW	Sootblower	2%	\$3.4M	\$1.7M	\$7.6	\$382
Bend	Sheet, 9/2005	boiler	optimization					
Power								
Station								
Generic	Power	225 MW	Turbine	~ 4%	\$28M	\$7M	\$124	\$3,100
coal	Engineering,	coal	Refurbish					
power	July 2008	plant						
station	D	225 1 (1)		40/	^ ^	¢2.251.6	¢ 40	¢1.000
Generic	Power	225 MW	Air preheaters	~ 4%	\$9M	\$2.25M	\$40	\$1,000
coal	Engineering,	coal						
power	July 2008	plant						
station Generic	Power	225 MW	Improve	~ 2.5%	\$2.3M	\$920K	\$10.2	\$409
coal	Engineering,	coal	steam turbine-	~ 2.3%	\$2.5IVI	\$920K	\$10.2	\$409
power	July 2008	plant	driven feed					
station	July 2008	plan	pumps					
Green	Power	75 MW	Optimize	3%	\$250K	\$83K	\$3.33	\$111
River	Engineering,	coal	boiler tuning	570	φ250ΙΧ	φυσικ	ψ5.55	ΨΠ
Station,	July 2007	plant	conter tuning					
Unit 3	• uly _ 007	piunt						
Green	Power	109 MW	Optimize	5.4%	\$250K	\$46.3K	\$2.3	\$42
River	Engineering,	coal	boiler tuning					
Station,	July 2007	plant						
Unit 4								
Banshan	APEC 2003	125 MW	Various plant	~14%	\$3.5M	\$250K	\$28	\$200
Power		coal	improvements					
Station		plant						
Liddell	APEC 2003	500 MW	Turbine	~3%	\$34M	\$11.3M	\$68	\$2,267
Power		coal	refurbish					
Station		plant		1.50/	<i>ф1 (2) (</i>	\$10.01	***	¢1.000
Generic	Power	600 MW	Turbine	~15%	\$162M	\$10.8M	\$270	\$1,800
coal	Engineering,	coal	retrofit					
power station	October, 2004	plant						
Generic	APEC 2005	150 MW	Air Heater	2.2%	\$1.4M	\$636K	\$9.3	\$193
coal	AI LC 2005	coal	refurbish	2.270	φ1.41V1	φυσυκ	φ9.5	\$195
power		plant	Teruroisii					
station		Plant						
Generic	APEC 2005	250 MW	Steam turbine	2%	\$5.2M	\$2.6M	\$21	\$520
coal		coal	refurbish	_ / ~		+=-0111		+
power		plant						
station								
Generic	ASME 2004	125 MW	Condenser	0.4%	\$50K/yr.	\$125/yr	\$0.4/yr.	\$25/yr.
coal		coal	cleaning		·		-	-
power		plant						
station								

Table 1: Estimated Costs of Coal Power Plant Efficiency Improvements

Source: Management Information Services, Inc.